

Concussion Resources for

Women's Support Workers

cattonline.com







© BCIRPU. All rights reserved | Version 7: November 2023

The Concussion Awareness Training Tool (CATT) is a series of online educational modules and resources with the goal of standardizing concussion recognition, diagnosis, treatment, and management. Good concussion management may decrease the risk of brain damage and potentially reduce long-term health issues.

Developed by Dr. Shelina Babul, Associate Director/Sports Injury Specialist with the BC Injury Research and Prevention Unit, BC Children's Hospital, and Clinical Associate Professor, Department of Pediatrics, University of British Columbia, CATT is based upon the established principles of the Consensus Statement on Concussion in Sport and other evidence-based resources. The 2017 Berlin Concussion in Sport Group Consensus Statement builds on the principles outlined in previous concussion statements and aims to develop better understanding of sport-related concussion.

Research and evidence on concussions is evolving and the knowledge base is continually changing. As a result, this website is updated on a regular basis to provide current information, tools, and resources to support concussion recognition, diagnosis, treatment, and management.

SOAR (Supporting Survivors of Abuse and Brain Injury through Research) is a multi-disciplinary, community-engaged, research initiative led by the University of British Columbia - Okanagan. SOAR explores the incidence and effects of brain injury in women survivors of intimate partner violence (IPV), and develops education and training for those who work with survivors, as well as screening and supports for survivors themselves.

The information, including text and images of this package are intended for your information only, does not substitute professional medical advice, and is provided for educational purposes only. Always seek the advice of a physician or other qualified health care provider about any questions you may have regarding a medical condition.

cattonline.com soarproject.ca

Table of Contents

CATT Concussion Information Sheet	4
An overview of concussion recognition, response, and management.	
SOAR Adapted HELPS Brain Injury Screening Tool A brain injury screening tool to help identify survivors of intimate partner violence who may have experienced, or be at risk for, brain injury.	7
CATT Return to Activity A tool providing a gradual, five-stage stepwise strategy for returning to daily activity following a concussion.	8
CATT Questions to Ask Your Doctor (for Adults) A list of questions to ask your doctor during a medical assessment following a suspected concussion.	9
SOAR Moving Ahead Brochure for Workers - Brain Injury A worker's guide to brain injury in intimate partner violence.	11
SOAR Moving Ahead Brochure for Survivors - Brain Injury A survivor's guide to brain injury in intimate partner violence.	13
SOAR Moving Ahead Brochure for Workers - Strangulation A worker's guide to strangulation in intimate partner violence.	15
SOAR Moving Ahead Brochure for Survivors - Strangulation A survivor's guide to strangulation in intimate partner violence.	17
Additional Resources	19



What You Need to Know About Concussion

This information sheet provides a brief overview on the appropriate care for an individual with a concussion. It outlines the three key steps in dealing with concussion to assist recovery from this injury: recognize, respond, and manage. Visit cattonline.com for further information, resources, or to take one of the e-learning courses tailored for healthcare professionals, workers & workplaces, coaches, athletes, youth, school professionals, parents & caregivers, and women's support workers (supporting survivors of intimate partner violence).

Recognize

A concussion is the most common form of brain injury caused by an impact or forceful motion to the head or body that causes the brain to move inside the skull. Common causes of concussion include falls, motor vehicle crashes, and sport and recreational-related activities.

There is no way to know for certain whether a particular event will lead to a concussion—a relatively minor impact may result in a concussion while a higher-magnitude impact may not.

The following signs and symptoms are consistent with concussion. Some signs and symptoms may be delayed for hours or days after an injury:

- Headache / Pressure in head
- Balance problems / Dizziness
- Nausea or vomiting
- Drowsiness
- Blurred vision
- Light / Sound sensitivity
- Fatigue or low energy
- · "Don't feel right"
- Neck pain

- More emotional
- More irritable
- Sadness
- Nervous or anxious
- Difficulty concentrating
- Difficulty remembering
- · Feeling slowed down
- Feeling like "in a fog"
- Trouble falling asleep

Concussion signs to watch for in an infant or toddler may include:

- Crankiness and irritability (beyond their usual)
- · Cannot be comforted or excessive crying
- Sudden changes in nursing, eating, sleeping or playing patterns
- Loss of balance, unsteady walking (more so than normal)
- Lack of interest in favourite toys or activities
- Listlessness or tiring easily
- Loss of ability to carry on with newly acquired skills (across any social and emotional, language, physical development domains)

Respond

Immediately:

Following a potential concussion-causing event, the individual should be removed from activity and assessed for a medical emergency.

If any of the Red Flags are present, call 911 or seek immediate medical care.

Next steps if not a medical emergency:

- Do not leave the individual alone
- Notify an emergency contact person
- Continue to monitor for Red Flags and signs and symptoms of concussion
- Do not let the individual return to their activity
- Do not give the individual any immediate medication
- Do not let the individual leave by themselves
- Do not let the individual drive or ride a bike

RED FLAGS



Neck pain or tenderness



Seizure, 'fits', or convulsion



Loss of vision or double vision



Loss of consciousness



Increased confusion or deteriorating conscious state (becoming less responsive, drowsy)



Weakness or numbness/tingling in more than one arm or leg



Repeated vomiting



Severe or increasing headache



Increasingly restless, agitated, or combative

Within 48 hours:

The individual should be monitored before assuming that a concussion has not occurred, including monitoring throughout the night following the initial injury. Do not wake the individual unless you have concerns about their breathing, changes in skin colour, or how they are sleeping. Call 911 or seek immediate medical care if the individual is slow to wake or shows any of the Red Flags.

- The individual should engage in limited physical activity that does not put them at risk for a head impact.
- If any signs or symptoms are present, seek medical attention from a doctor, nurse practitioner, or licensed healthcare professional with relevant training.
- If no signs or symptoms appear within 48 hours, the individual likely does not have a concussion, and can return to normal activities.
- If unsure, seek guidance from a doctor, nurse practitioner, or licensed healthcare professional with relevant training.

Manage

A concussion can have a significant impact on physical, cognitive, and emotional functioning. The recovery process involves managing activities in order to not worsen symptoms beyond mild and brief exacerbation*—the key is finding the balance between doing too much and too little.

The recovery process is best approached in collaboration with key individuals, such as medical or licensed healthcare professionals, family members, friends, employers, teachers and school staff, and coaches.

^{*}Mild exacerbation (worsening) of symptoms: No more than a 2-point increase when compared with the pre-activity value on a 0-10-point symptom severity scale.** "Brief" exacerbation of symptoms: Worsening of symptoms for up to 1 hour.

^{**0-10} point symptom severity scale: Please see the Visual Analog Scale for an example of a 0-10 symptom severity scale.

[©] BCIRPU. All rights reserved | Version 4: Updated November 2023

Within 48 hours:

The first and most important step in recovery from a concussion is relative rest for a maximum of 24-48 hours.

The individual will need both physical and cognitive rest in order to allow the brain to heal. Relative rest: activities of daily living including walking and other light physical and cognitive activities are permitted as tolerated. Screen time should be limited for the first 24-48 hours following concussion.

After 48 hours:

- Gradually increase physical and cognitive activity. Continue to increase as long as symptoms remain mild and brief. Examples: Computer work, watching TV, reading, jogging, light weight training
- Goal is to increase heart rate. Start with less demanding activities before harder ones.
- Keep naps during the day to a minimum. It is unlikely to help recovery.

The individual should begin to increase activities in a step-wise process to return to regular levels of activity, including work, school, and sports.

Symptoms should decrease over time, but some symptoms may return, worsen, or new symptoms may appear as new activity levels are introduced. If this happens, return to a lower level of activity that does not worsen symptoms beyond mild and brief exacerbation. If you are worried that the individual is not improving, follow-up with a medical or licensed healthcare professional with relevant training.

REMEMBER:

Recovery is a fluctuating process.

The individual can be doing well

one day but not the next.

On average, concussions resolve within 4 weeks. However, up to 30 percent will continue to experience persisting symptoms beyond this period. Persisting symptoms have the potential to cause long-term difficulties. If there is no improvement or symptoms are worsening 2-4 weeks after a concussion, referral to interdisciplinary care is recommended.

The recovery period may be influenced by:

- Previous concussions
- History of headaches or migraines
- Learning disabilities
- Mental health issues
- ADHD

- Use of drugs or alcohol
- Returning to activities too soon
- Lack of family or social supports
- Participating in high-risk sport

Proper management of a concussion can reduce the risk of complications. It is important that the individual has successfully returned to work or school before fully returning to sport and physical recreation activities. Returning to full activity too soon may result in more severe symptoms or long-term problems. As well, returning to high risk activities (contact sports, dangerous job duties) before full recovery and medical clearance can put the individual at risk of sustaining another concussion with more severe symptoms and a longer recovery period.

REMEMBER:

CATT resources to support the recovery process include:

- · Return to Work
- Return to Activity
- Return to School
- Return to Sport

Moving Ahead

Talking about brain Injury in intimate partner violence

The *HELPS Brain Injury Screening Tool can identify survivors who've experienced, or may be at risk for, a brain injury.

The HELPS Tool does not diagnose concussion. It does provide a way to talk about head injury in the context of IPV, and can help survivors identify the source of some of their challenges.

ASK: 1. Have y been h

1 Have you ever \mathbf{H} it your head, or been hit on the head or shaken roughly? Did your partner strangle you?

2. Were you ever seen in the **E**mergency room, hospital, or by a doctor because of a brain injury? Have you ever felt you needed medical attention but did not seek it?

3. Did you ever Lose consciousness or experience a period of being dazed and confused because of an injury to your head?

Do you experience any of these **P**roblems since you hurt your head?

Have you experienced any significant Sicknesses or physical symptoms?

92%

Headaches

Dizziness

Anxiety

Depression

Difficulty concentrating

Difficulty remembering

Difficulty reading, writing, calculating

Poor problem solving

Difficulty performing your job/school work

Change in relationships with others

Poor judgement (being fired from job, arrests, fights) As many as 92% of women survivors of intimate partner violence (IPV) may also experience brain injury.

If a survivor answers "Yes" to H, E, L, or S, and is experiencing at least two of the chronic problems listed under "P," the survivor may have experienced a brain injury. Remember, a positive screen is not a diagnosis. Only a licensed medical professional (such as a physician or nurse practitioner) can provide that.

If you suspect a survivor may have experienced a brain injury, refer to a local brain injury support agency. If the incident was recent, and symptoms are severe, recommend a doctor's visit.

*The HELPS tool above is an adapted version of the original, which was developed by M. Picard, D. Scarisbrick, R. Paluck, 9/91, International Center for the Disabled, TBI-NET, U.S. Department of Education, Rehabilitation Services Administration, Grant #H128A00022. The original version has been adapted for brain injury in the context of intimate partner violence.

www.soarproject.ca











Return to Activity

This tool is intended for a general audience and serves as a guideline for managing an individual's return to activity following a concussion and does not replace medical advice. Timelines and activities may vary based on direction from a doctor, nurse practitioner, or healthcare professional with relevant training. Begin Step 1 within 24 hours of injury, with progression through each subsequent step taking a minimum of 24 hours.

STEP 1: STEP 2: **STEP 3: STEP 4:** 2B: Moderate effort **Activities of daily living** 2A: Light effort aerobic **Increase activity Return to activity** and relative rest* activity aerobic activity intensity Maximum of 24-48 hours · Up to approximately 55% of • Up to approximately 70% of · Participate in normal day-to-Back to normal, unrestricted activity maximum heart rate (predicted maximum heart rate (predicted day activities, including normal Activities at home such as social **Examples:** physical/training activities, school according to age - i.e. 220-age). according to age - i.e. 220-age). interactions and light walking that Outdoor biking gym-class, and work-related do not result in more than mild and In a safe and controlled • Paddling and water activities **Examples:** activities brief** exacerbation (worsening) of environment, engage in light effort • See examples in Step 2A Normal unrestricted workconcussion symptoms. aerobic activity. **Examples:** related tasks and higher risk Exercises and activities that Workouts activities **Examples: Examples:** do not result in more than Swimming School gym class mild and brief** exacerbation Preparing meals Stationary cycling Fast-paced walking • No restrictions on physical Housework Walking at slow to brisk pace (worsening) of concussion Shoveling activities · Light walking Gardening symptoms and do not have a Yoga/Pilates Dancing risk of falling or head impact. Minimize screen time for first 24-48 Note: Returning to high-risk Housework It is important to get medical hours following concussion. · Take a break and modify activities activities before you have clearance before returning to • Use of devices with screens may be as needed with the aim of Sleep as much as your body needs recovered increases the risk activities that involve any risk of gradually resumed. gradually increasing tolerance and while trying to maintain a regular of delayed recovery and for inadvertent head impact. the intensity of aerobic activities. night sleeping schedule. sustaining another more Avoid driving during the first 24-48 severe concussion or serious hours after a concussion. injury. Note: The goal for each step is to Increase intensity of find the balance between doing too aerobic activities, resume much and too little. usual intensity of exercise, Increase heart rate coordination, and activityrelated cognitive skills Activities of daily living, as tolerated If can tolerate further increase After a maximum of in aerobic activity to pre-injury If can tolerate moderate aerobic activity, levels and have received medical 24-48 hours after injury, **BEGIN STEP 3** clearance. **BEGIN STEP 2 BEGIN STEP 4**

Refer to the Return to Sport Strategy for information on returning to high-risk activities, including sports and competitive play.

If more than mild exacerbation (worsening) of symptoms (i.e., more than 2 points on a 0-10 scale***) occurs during Steps 1-2, stop the activity, and attempt to exercise the next day. Individuals experiencing concussion symptoms during Steps 3-4 should return to Step 2 to establish full resolution of symptoms with exertion before engaging in at-risk activities. Written determination of medical clearance should be provided before returning to activities that involve any risk of inadvertent head impact.

Driving should resume after consultation with a doctor, nurse practitioner, or healthcare professional.

Medical determination of readiness to return to at-risk activities should occur prior to returning to any activities that pose risk of contact, collision, or fall.

*Relative rest: activities of daily living including walking and other light physical and cognitive activities are permitted as tolerated.

Mild exacerbation (worsening) of symptoms: No more than a 2-point increase when compared with the pre-activity value on a 0-10-point symptom severity scale.* "Brief" exacerbation of symptoms: Worsening of symptoms for up to 1 hour.

***0-10 point symptom severity scale: Please see the Visual Analog Scale for an example of a 0-10 symptom severity scale.

www.cattonline.com





QUESTIONS TO ASK YOUR DOCTOR

(For Adults)



If you suspect that you may have a concussion, you should see a doctor, nurse practitioner, or licensed healthcare professional with relevant training right away. This is a list of questions you can take with you.

INITIAL TREATMENT AND OBSERVATION

Are you familiar with the latest guidelines on concussion management?

What kind of medication can I take?

Does someone need to be with me at all times?

What vitamins/supplements can I take?

WHAT I CAN DO

Can I eat? Will I have an upset stomach?

What kind of activities can I do at this stage of recovery?

Can I read/use the computer/play video games?

When can I go back to work?

When can I return to physical activity?

Can I drive?

SYMPTOMS

What symptoms should I be watching for?

How soon will symptoms begin to improve?

How long will these problems last?

How can I cope with changes in my mental health or behaviour (e.g., feeling anxious, sad, irritable) as a result of my concussion?

THE RISKS

What is the risk of a future concussion?

What is the risk of long-term complications?





When should I come back to see you? Under what circumstances should I call you? Should a specialist be consulted? Are there any resources you recommend? ADDITIONAL QUESTIONS:



What more can you do?

The HELPS* Brain Injury Screening Tool can identify survivors who've experienced, or may be at risk for, brain injury.

The HELPS Tool does not diagnose concussion. It does provide a way to talk about head injury in the context of IPV, and can help survivors identify the source of some of their challenges.

ASK:

- Have you ever **H**it your head, or been hit on the head or shaken roughly? Did your partner strangle you?
- Were you ever seen in the Emergency room, hospital, or by a doctor because of a brain injury? Have you ever felt you needed medical attention but did not seek it?
- 3. Did you ever Lose consciousness or experience a period of being dazed and confused because of an injury to your head?
- Do you experience any of these **P**roblems since you hurt your head?
- **5** Have you experienced any significant **S**icknesses or physical symptoms?

Headaches

Dizziness

Anxiety

Depression

Difficulty concentrating

Difficulty remembering

Difficulty reading, writing, calculating

Poor problem solving

Difficulty performing your job/school work

Change in relationships with others

Poor judgement (being fired from job, arrests, fights)

OF ABUSE AND BRAIN INJURY



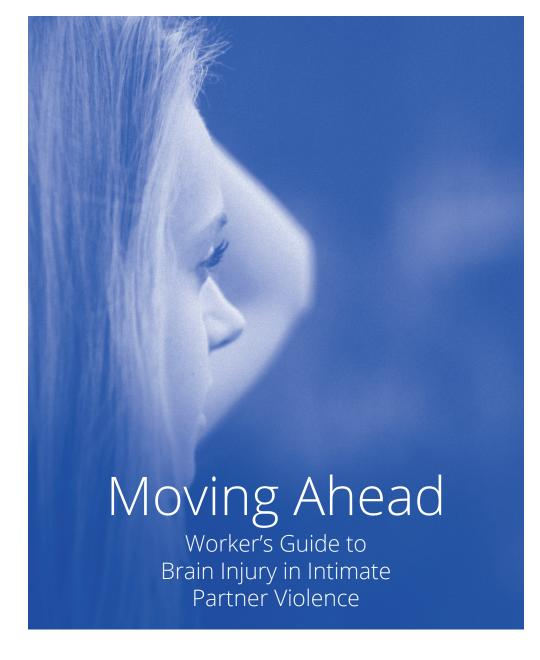
THE UNIVERSITY

OF BRITISH COLUMBIA











^{*}The version of the HELPS tool above has been adapted for the context of intimate partner violence. The original was developed by M. Picard, D. Scarisbrick, R. Paluck, 9/91, International Center for the Disabled, TBI-NET, U.S. Department of Education, Rehabilitation Services Administration, Grant #H128A00022.

As many as 92% of women survivors of intimate partner violence (IPV) may also experience a brain injury.

WHAT IS BRAIN INJURY?

Brain injury is defined as an insult to the brain that causes a change in how the brain functions. It includes injury from loss of oxygen to the brain, and concussion from a hard blow to the head, neck, or body that causes the head or brain to move rapidly back and forth.

BRAIN INJURY CAN HAPPEN FROM BEING:

- Punched, or hit in the head with an object.
- Violently shaken.
- Pushed down stairs.
- Thrown out of a moving vehicle.
- Strangled Nearly ½ of survivors have been strangled.
 It is one of the most lethal forms of IPV, and the top indicator of future fatality.



Most physical IPV involves blows to the face, head and neck, and strangulation





How does brain injury show up?

Brain injury among IPV survivors often goes unnoticed, is mislabelled, or misunderstood. Knowing the signs and symptoms can help you provide better support.

BRAIN INJURY CAN CAUSE:

- Headaches.
- Fatigue.
- · Dizziness.
- Difficulty sleeping.
- Worries and fears.
- Depression.
- Sadness.
- Anger.
- Sensitivity to noise and light.

SURVIVORS MAY:

- · Not listen.
- · Be easily distracted.
- · Have difficulty learning things.
- Have trouble following instructions, and remembering appointments or chores
- Be tired, irritated, and quick to anger.
- · Become easily overwhelmed.
- Have issues adapting to life in a communal setting such as a shelter.

How can you help?

If you suspect a survivor may have experienced a brain injury, refer her to your local brain injury support agency. If the incident was recent, and symptoms are severe, recommend she see a physician.

OTHER WAYS TO HELP INCLUDE:

- Speaking slowly and clearly.
- Taking more breaks.
- Asking her to repeat important information back.
- Dimming the lights.
- Conducting interactions in a quiet location.
- · Working with her to fill out forms.
- · Minimizing computer use.
- Encouraging rest.
- Helping her prioritize appointments and tasks.
- Providing earplugs to dull noise.
- Offering sunglasses or a hat to help shield light.

After a Brain Injury

See a doctor if the injury was recent, or severe, or if any of the following red flags appear:

- · Neck pain or tenderness.
- Double vision.
- · Weakness or feelings of tingling or burning in the arms or legs.
- · Seizure or convulsion.
- · Loss of consciousness.
- · Deteriorating conscious state.
- · Vomiting.
- · Becoming increasingly restless, agitated or combative.

Self Care

Like any other injury, a brain injury needs time to heal. Here are some strategies that may help:

- · Rest.
- Minimize sensitivity to light and noise by wearing sunglasses or a baseball hat, earplugs or noise-cancelling headphones.
- · Seek out calm environments.
- · Keep lights dim.
- · Minimize screen time.
- Eat a balanced diet and stay hydrated.
- Use a calendar or lists to prioritize tasks and activities.
- If the injury was recent, follow the "return to activity" guideline:

https://cattonline.com/wp-content/uploads/2017/11/CATT-Return-to-Activity-V2-June-2019.pdf

For more ideas and help, consult your local brain injury support agency.
















Most women survivors of intimate partner violence (IPV) may also suffer a brain injury.

If your partner has been violent to you, your brain may be injured.

WHAT IS BRAIN INJURY?

Brain injury happens when there's a change in how your brain works because of a hard blow or jolt that causes your head or brain to move rapidly back and forth. Brain injury can also happen from loss of oxygen to the brain, which can happen when someone strangles or chokes you.

WHAT CAUSES IT?

Brain injury can happen when you are

- Punched, or hit in the head, face or neck with an object.
- Violently shaken.
- Pushed down stairs.
- Thrown out of a moving vehicle.
- Strangled/choked or suffocated. If you had trouble breathing or blacked out from something your partner did, you may have a brain injury.
 Strangulation can cause long term damage, and even death.



Most physical IPV involves blows to the face, head and neck, and strangulation



Percentage of IPV survivors who may also suffer a brain injury

Signs and Symptoms

Brain injury is an invisible wound that often goes unnoticed, is mislabeled, or misunderstood. It can cause physical, mental, and emotional difficulties, as well as changes in behaviour.

YOU MAY EXPERIENCE:

- Headaches.
- Fatigue.
- Dizziness or balance problems.
- Sleep issues.
- Worries and fears.
- Depression.
- Sadness.
- Anger.
- Sensitivity to noise and light.

YOU MIGHT:

- · Have trouble listening.
- Be easily distracted.
- Have difficulty learning things.
- · Have trouble following instructions.
- · Forget appointments or chores.
- · Be tired, irritated, or anger easily.
- · Have issues adapting to change.
- Experience inappropriate emotional responses.
- · Sleep too much or too little.

Talking to Survivors

Someone who's been strangled has experienced trauma. Be patient, take time, and be prepared to repeat yourself and explain things more than once. Ask:

- 1. Are you having, or did you have, difficulty breathing?
- 2. Do you have a cough or changes in your voice?
- 3. Did you lose consciousness, or nearly lose consciousness?
- 4. Did you lose control of your bowels or bladder?
- 5. Did you think you were going to die?

If the survivor answers "yes", suggest they see a doctor, even if they say they feel fine, and especially if symptoms increase or change. You can also ask:

- · What the abuser used to strangle or choke them.
- · If they know roughly how long the attack lasted.
- If they lost control of their bowels or bladder while they were being strangled, or afterwards.
- · If they're finding it hard to speak or swallow.
- If their vision or hearing doesn't seem quite the same as normal (for example, is their
 vision blurry, are they seeing stars, or did they lose their vision completely at any point; or
 do they having ringing or buzzing in their ears, do they feel pressure in their ears, or did
 they lose their hearing completely at any point).
- If they:
 - o feel agitated or short-tempered,
 - o are having problems concentrating,
 - o are hallucinating,
 - o are having memory problems,
 - feel dizzy or have headaches, or
- o don't feel as strong as they usually do, or find their strength dips now and again.

The information gathered through these questions is important to share with medical professionals and/or police.

ADDITIONAL RESOURCES

https://www.strangulationtraininginstitute.com

The Identification, Care and Advocacy of Strangulation Victims - Information for Front Line Workers and Crisis Advocates. Morag McLean RN (2009) https://www.von.ca/sites/default/files/files/strangulation_protocol_final_may_2012.pdf



SUPPORTING SURVIVORS
OF ABUSE AND BRAIN INJURY
THROUGH RESEARCH









Women and Gender Equality Canada Femmes et Égalité des genres Canada







www.soarproject.ca

More than half of women who experience intimate partner violence (IPV) are strangled.

Strangulation is one of the deadliest forms of IPV. It can cause **loss of consciousness** within seconds, and **brain injury and death** within minutes.



and strangulation.

HOW HIGH IS THE RISK?

A woman who's been strangled is **750 times more likely to be murdered** in a subsequent attack. Strangulation is about power. The abuser literally holds the victim's life in their hands.





What Is strangulation?

People often use the words "choked" and "strangled" interchangeably, but they're not the same.

When someone is choking, they have something stuck in their airway, which makes it hard or impossible to breathe. In strangulation, pressure is applied to the neck from the outside, blocking necessary blood and oxygen to the brain.

Strangulation can be **manual**, where the abuser uses hands, an arm, or a knee to squeeze or press the neck, or can be done with a **ligature**. That's when the abuser uses a tie, belt, rope or cord, or even a hard object such as a baseball bat or broom, to squeeze the neck.

Signs and symptoms

- Raspy voice
- Trouble swallowing/breathing
- Ringing in the ears
- Red spots (called petechiae) in eyes or on skin
- Scratches/bruising on neck, chest, or shoulders
- Swollen or cut lips/tongue
- Loss of memory
- Bloodied or broken nose, or bleeding from the ears
- Nausea and vomiting
- Trouble concentrating, or sleeping
- Loss of consciousness
- Uncontrolled urination/defecation
- No visible signs/symptoms*
- * Anyone who's been strangled should seek immediate medical help! Even if there are no visible signs or symptoms, and the survivor says they feel fine, they may have suffered internal injuries that could cause sudden, severe consequences, including death, in the coming months. If they're pregnant, they may miscarry.

* If you've been strangled, choked or your partner has cut off your breathing in any way, you should seek immediate medical help! If you are coughing or clearing your throat a lot, or you notice small red dots on your face or in your eyes, seek medical help. Even if you feel fine, you may have suffered internal injuries that could cause sudden, severe consequences, including death, in the coming months. If you're pregnant, you could miscarry.

When It happens again

If your partner strangles you once, they're very likely to do it again.

When they do:

- Try to stay calm.
- Tuck your chin and raise your shoulders to help support your neck and protect your airway. This is called the turtle shell technique.
- If you can, fall to the floor and let yourself go limp. The abuser may let go of you and either leave or give you a chance to escape.
- If the abuser releases their grip on you, run to safety and call 911.

If you belong to the deaf, deafened, hard of hearing, or speech-impaired (DHHSI) community, you might be able to register for Text with 9-1-1. It's not available everywhere in Canada yet. See https://www.textwith911.ca for more information about how it works and how to register.

ADDITIONAL RESOURCES

https://www.strangulationtraininginstitute.com









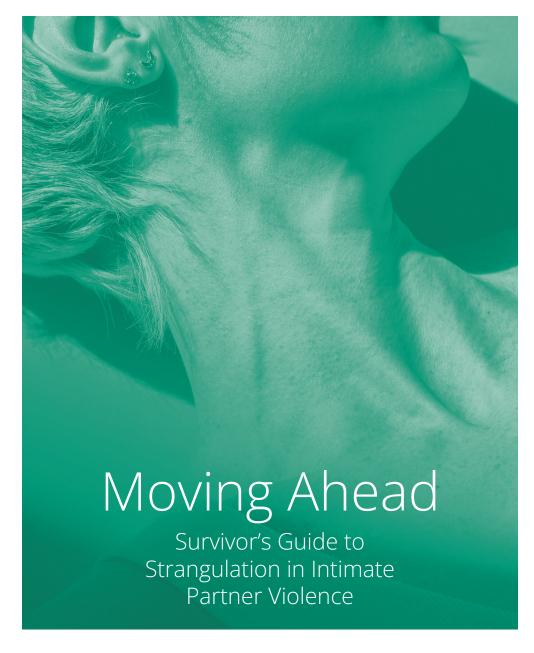


Women and Gender Equality Canada

Femmes et Égalité des genres Canada







More than half of women who experience intimate partner violence (IPV) are strangled.

Strangulation is one of the deadliest forms of IPV. It can cause **loss** of **consciousness** within seconds, and **brain injury and death** within minutes.



Most physical IPV involves blows to the face, head and neck, and strangulation.

HOW HIGH IS THE RISK?

If you've been strangled you're **750 times more likely to be murdered**in a subsequent attack.
Strangulation is about power.
The abuser literally holds your life in their hands.

WHAT IS STRANGULATION?

People often use the words "choked" and "strangled" interchangeably, but they're not the same.

When you're choking, you have something stuck in your airway, which makes it hard or impossible to breathe. In strangulation, pressure is applied to your neck from the outside, blocking necessary blood and oxygen to the brain.

Strangulation can be **manual**, where the abuser uses hands, an arm, or a knee to squeeze or press the neck, or can be done with a **ligature**. That's when the abuser uses a tie, belt, rope or cord, or even a hard object such as a baseball bat or broom, to squeeze the neck.



Consider this

Strangulation can cause brain injury, an invisible wound that is often unnoticed, mislabeled, or misunderstood. It can cause physical, mental, and emotional difficulties, as well as changes in behaviour that are not your fault.



Signs and Symptoms

YOU MAY EXPERIENCE:

- Raspy voice
- · Trouble swallowing/breathing
- Ringing in the ears
- Red spots (called petechiae) in eyes or on skin
- Scratches/bruising on neck, chest, or shoulders
- Swollen or cut lips/tongue

- Loss of memory
- Bloodied or broken nose, or bleeding from the ears
- · Nausea and vomiting
- Trouble concentrating, or sleeping
- Loss of consciousness
- Uncontrolled urination/defecation
- · No visible signs/symptoms

Additional Resources

Acquired Brain Injury (ABI) Research Lab, University of Toronto – Brain Injury 101, ABI Toolkit https://www.abitoolkit.ca/traumatic-brain-injury/brain-injury-basics/

Acquired Brain Injury (ABI) Research Lab, University of Toronto – Read a survivor of intimate partner violence and brain injury's story

https://www.abitoolkit.ca/survivor-experience/

Acquired Brain Injury (ABI) Research Lab, University of Toronto – Screening for Brain Injury, ABI Toolkit https://www.abitoolkit.ca/supporting-survivors/screening-for-brain-injury/

Brain Injury Canada – Find a Canadian brain injury support organization near you https://braininjurycanada.ca/en/brain-injury-associations

Canadian Femicide Observatory for Justice and Accountability https://femicideincanada.ca/

Canadian Women's Foundation – The Facts About Gender-Based Violence https://canadianwomen.org/the-facts/gender-based-violence/

CATT – Managing Mental Health Symptoms

https://cattonline.com/wp-content/uploads/2023/09/CATT-Managing-Mental-Health-Symptoms.pdf

Ohio Domestic Violence Network - When your Head is Hurt

https://www.odvn.org/wp-content/uploads/2020/04/ODVN_Resource_InvisibleInjuries_web.pdf

Shelter Safe

https://sheltersafe.ca/

Training Institute on Strangulation Prevention, Alliance for Hope International – Strangulation: A concerning type of domestic abuse

https://www.strangulationtraininginstitute.com/strangulation-concerning-type-domestic-abuse/

University of Georgia -Driving After Concussion: Is it Safe to get Behind the Wheel?

https://cattonline.com/wp-content/uploads/2020/07/Driving-After-Concussion-Is-It-Safe-to-Get-Behind-The-Wheel-2020.pdf

Women's Shelters Canada

https://endvaw.ca/

For more information and resources on concussion, please visit cattonline.com.

The Concussion Legacy Foundation Canada HelpLine supports patients and families struggling with the outcomes of brain injury. If you or a loved one are seeking guidance on how to choose the right doctor, struggling with lingering concussion symptoms, or have any other specific questions, submit a HelpLine request and a dedicated member of the Concussion Legacy Foundation Canada team will assist you:

https://www.concussionfoundation.ca/helpline

Notes